
Station RP1 at Wet Season



Station RP2 at Wet Season



Station RP3 at Wet Season



Station RP4 at Wet Season



REPRESENTATIVE PHOTOS OF MONITORING STATIONS (1 OF 4)

APPENDIX D2.1

Station PW1 at Wet Season




Station PW2 at Wet Season



Station PW3 at Wet Season



Station RP1 at Dry Season



Station RP2 at Dry Season



Station RP3 at Dry Season



Station RP4 at Dry Season



REPRESENTATIVE PHOTOS OF MONITORING STATIONS (3 OF 4)


APPENDIX D2.3

Station PW1 at Dry Season



Station PW2 at Dry Season





REPRESENTATIVE PHOTOS OF MONITORING STATIONS (4 OF 4)